Purposeful Toys

BADLOWEEN Attitudes to the second se

activity pack





For Halloween I will be:

DRAW A PICTURE OF YOUR COSTUME BELOW.


















HALLOWEEN STORY



Cre	ate a spooky Halloween story, then draw a picture to match your story.

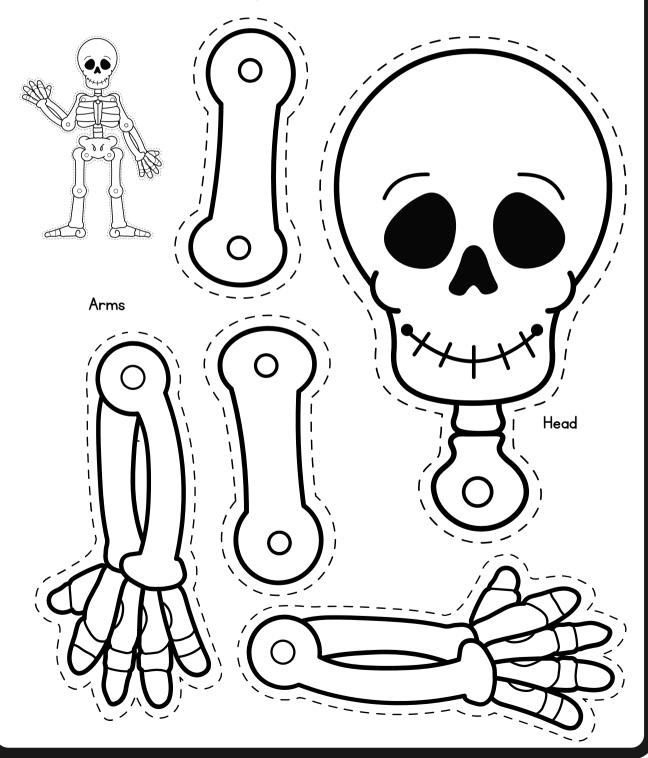
DESIGN A JACK O' LANTERN

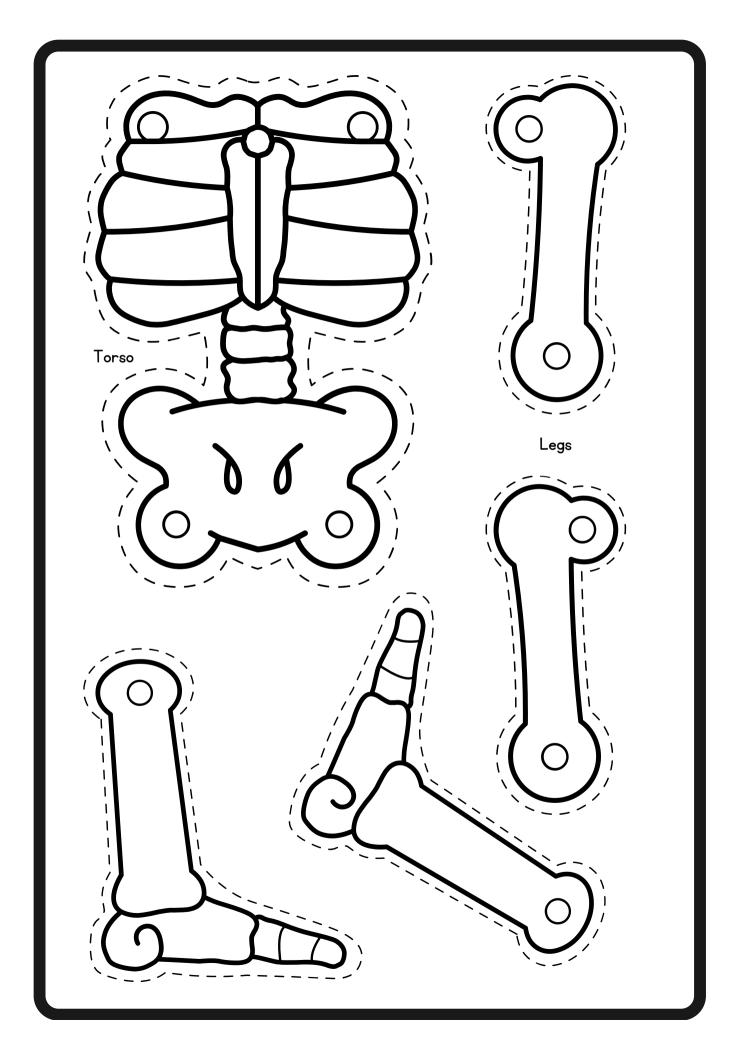
Create a spooky or silly face on the pumpkin.



BUILD A CREEPY SKELETON

Use the picture of the completed skeleton below to help you attach your skeleton.

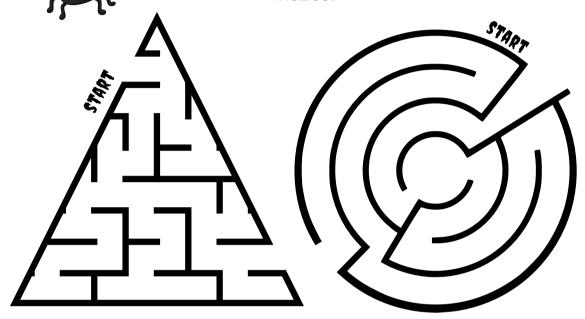








MAZE MADNESS

Help the spider get through all the mazes!








GRAPHING GHOULS



Count each Halloween picture, then graph it by coloring in the box every time you see it's picture.


Halloween Counting

How many Halloween elements do you count? Color the correct number of dots.




DRAW YOUR MONSTER

Draw your own monster's face and paint it the color you want!



HALLOWEEN

Color by number



Use the key below to color the picture:

- 1 orange
- 2 brown
- 3 yellow

- 4 purple
- 5 green
- 6 blue

Halloween Drawings Read each word and draw a picture to match: pumpkin witch spider potion



HALLOWEEN

word scramble



Unscramble the words:

	П
kpuimpn	
ydcan	
yscra	
kopsoy	
hosgt	
tcwih	
tmecosu	
cktri	
eattr	
tocbreo	
lpsel	
oombr	